WALLBOX 10FT W/RIGHT STORAGE

PRODUCT CATEGORY: WALLBOX DISPLAYS

PRODUCT CODE: WB-10-RS

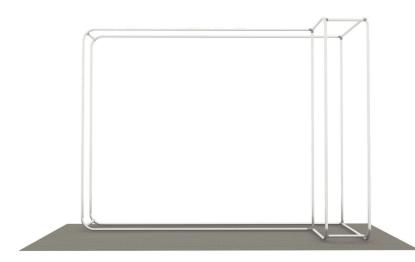



















INCLUDES TRAVEL BAG SKU: WB-BAG DIMENSIONS: 60" L x 14" W x 10" D

PRODUCT DESCRIPTION

Introducing the Wallbox 10ft with Storage – a sophisticated solution for dynamic presentations and efficient storage integration. Crafted with precision and innovation, this tubular backwall display seamlessly combines a spacious 10ft canvas with a versatile 90° extension, enhancing both your exhibit's aesthetics and functionality.

Design and Construction:

The Wallbox 10ft boasts a sleek tubular design, featuring a 30mm diameter with an elegant anodized silver finish. Its tool-free assembly system, enabled by spring push-button connections, ensures hassle-free setup, allowing you to focus on your presentation with ease.

Graphics and Wrapping:

Immerse your audience in captivating visuals with our dye-sublimated fabric graphics. The pillowcase-style finishing offers a seamless wraparound effect, covering the front, back, and both end caps of the frame. A solid white fabric adorns the top and bottom, framing your message with clarity and sophistication.

Storage Integration:

Effortlessly transition from presentation to organization with the integrated storage area. Positioned discreetly within the 90° extension, accessing your materials is as simple as unzipping the opening, placing your contents inside, and securely zipping it closed. Say goodbye to clutter and hello to streamlined professionalism.

Dimensions and Portability:

With dimensions measuring 10ft W \times 7.5ft H \times 4ft D, the Wallbox 10ft offers ample space for your visual narrative while maintaining a compact footprint. Additionally, the inclusion of a travel bag ensures convenient transportability, making it the perfect companion for trade shows, exhibitions, and beyond.

Customization Options:

Tailor your display to reflect your unique brand identity with our customization services. Whether it's color schemes, branding elements, or additional features, our team is dedicated to bringing your vision to life, ensuring your display stands out amidst the crowd.

Elevate your presentations with the Wallbox 10ft with Storage – where innovation meets functionality, and style meets substance.

	DISPLAY	DIMENSIONS	10'W x 7.5'H x 4'[
--	---------	------------	--------------------

GRAPHIC MATERIAL

Dye Sublimated Stretch Fabric

GRAPHIC FINISHING

Pillowcase graphic finishing with #10 zipper closure across top of display. There is an additional zipper on the storage are to access contents inside. Graphic panels are dye sub printed on stretch fabric. Bottom panel will always be black fabric. Top panel on single sided graphics will always match the back. Double sided graphics will always have a black top panel.

DISPLAY CONSTRUCTION

30mm aluminum tubing with plastic connectors

SHIPPING WEIGHTS & DIMENSIONS

Still thro Welchito & Bimerrolotto				
Shipping Weight	51 lbs (Graphic Package) 32 lbs (Hardware Only) 19 lbs (Graphic Only)			
Shipping Dimensions	61" L x 14" W x 14" H (Graphic Package) 61" L x 14" W x 14" H (Hardware Only) Poly Bag (Graphic Only)			










ADDITIONAL IMAGES









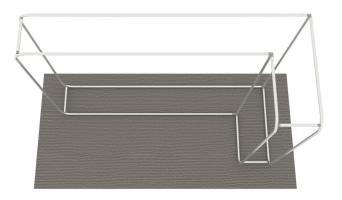






ADDITIONAL IMAGES







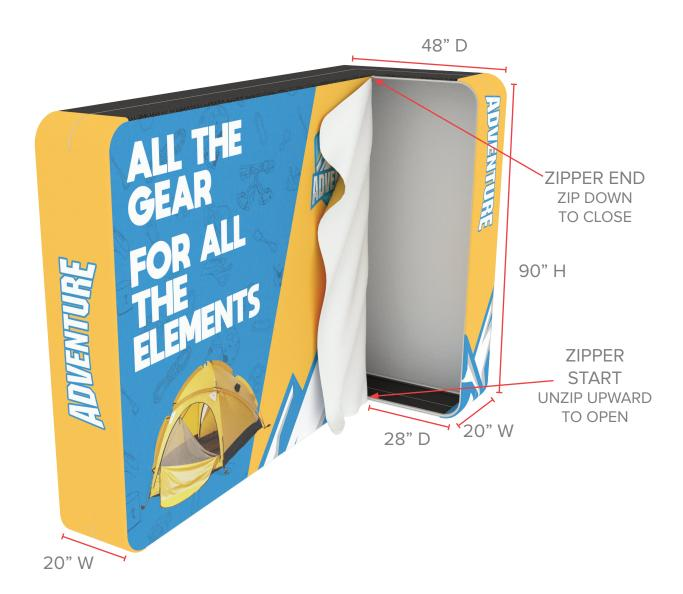












Storage area is located on the right hand side of the display and is accessed via a zipper on the front face of the graphic. The zipper opens from the bottom up, starting from the corner where the front graphic meets the storage area and runs up along the end cap seam. Zipper color is white so keep that in mind when designing graphics.



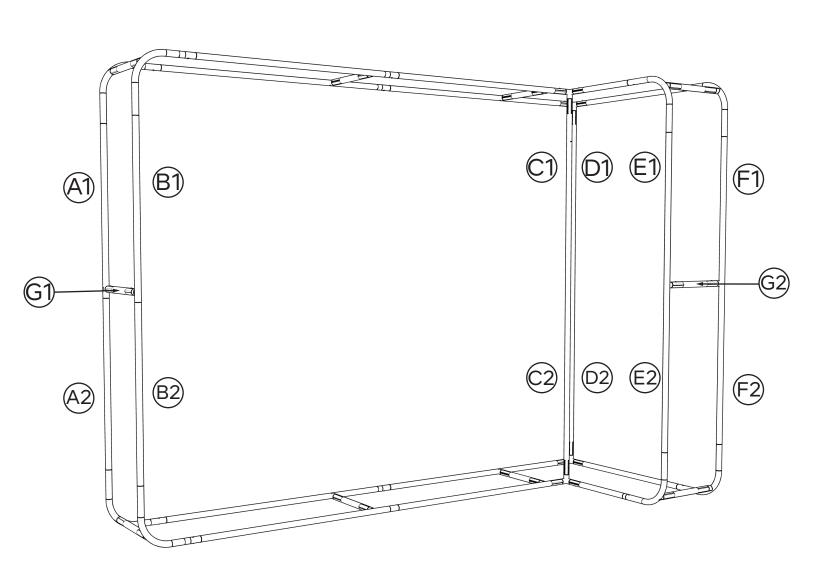







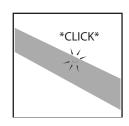
SET UP INSTRUCTIONS/ PARTS LIST

REFERENCE LABELS ON TUBES WITH DIAGRAM BELOW FOR FRAME ASSEMBLY



Press button & insert swaged end into receiving end of tubing



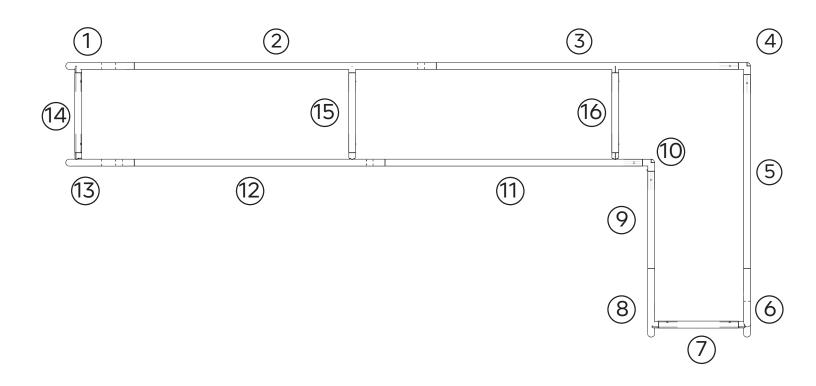


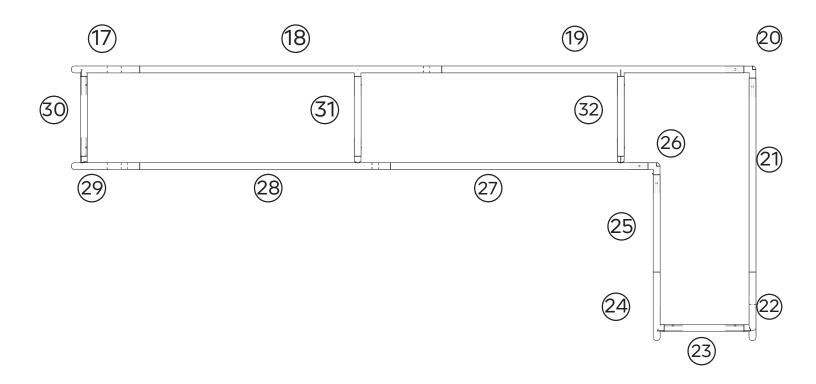
Part#	Lenght	Tube
4,6,11,13,20,22,27,29	20.5"	F/F
2,3,18,19	56.25"	M/F
14,30	37.25"	M/F
10,26	21.25"	M/F
5,12,15,16,21,28,31,32	18"	F/F
A1,B1,E1,F1	36.25"	M/F
A2,B2,E2,F2	39.5"	M/M
C1,D1	43"	F/F
C2,D2	46.25"	M/F
G1,G2	18"	F/F



SET UP INSTRUCTIONS/ PARTS LIST

REFERENCE LABELS ON TUBES WITH DIAGRAM BELOW FOR FRAME ASSEMBLY





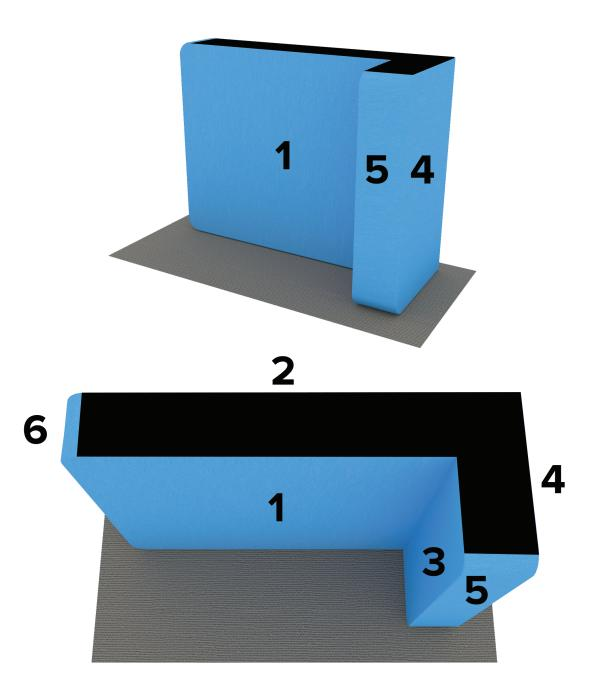








TEMPLATE GUIDE



- 1. Main Panel Front
- 2. Main Panel Back
- 3. Storage Front

- 4. Storage Back
- 5. End Cap Storage
- 6. End Cap Left

NUMBERS ON THE IMAGE ABOVE INDICATE THE TEMPLATE LOCATION # ON FRAME PLEASE ADD TEMPLATE LOCATION # TO END OF FILENAME. EX: "WB-10-RS-1"
TOP AND BOTTOM PANELS WILL BE BLANK BLACK FABRIC