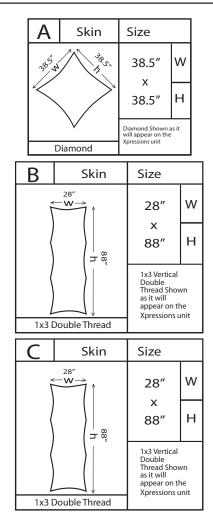
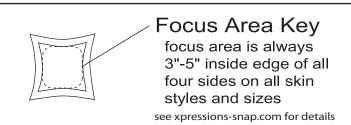
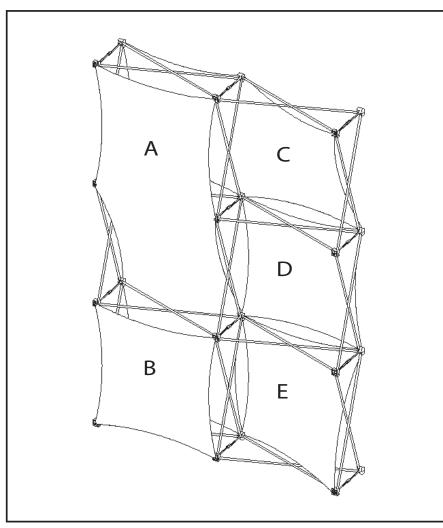


XSnap 2x3 A

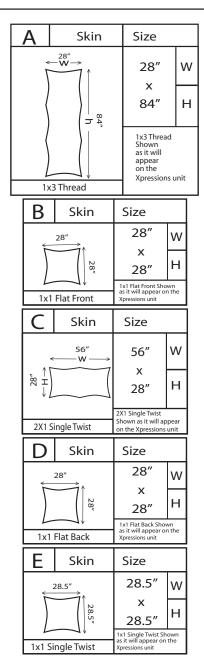


It is recommended that all text and borders be 2" from the finish size





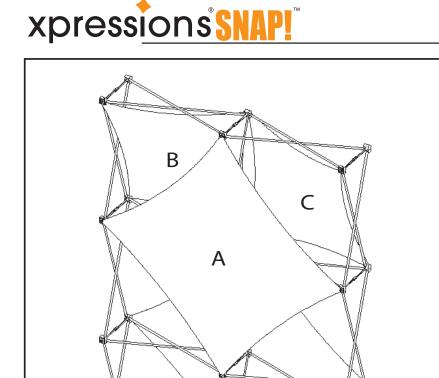
XSnap 2x3 B



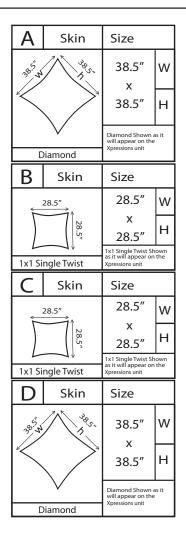
It is recommended that all text and borders be 2" from the finish size



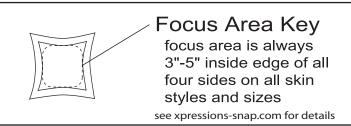
^{©2004/}Patent Pending



D

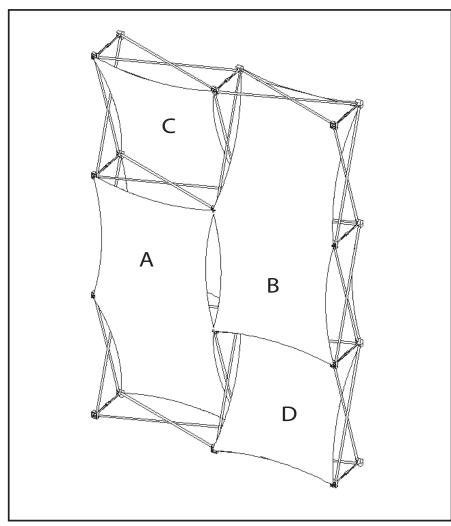


It is recommended that all text and borders be 2" from the finish size



©2004/Patent Pending

XSnap 2x3 C



XSnap 2x3 D Δ Skin Size 28″ -**W**-28″ W х - h 59″ Н 1x2 Thread Shown as it will appear on the Xpressions unit 1X2 Thread В Skin Size

28″

х

59″

Size

28″

х

59″

1x2 Thread Shown as it will appear

Size

28″

х

59″

1x2 Thread Shown as it will appear on the Xpressions unit

1x2 Thread Shown as it will appear on the Xpressions unit

W

н

w

н

W

н

28″ W

1X2 Thread

28″ W-

1X2 Thread

28″

w

1X2 Thread

C

D

59″ - h

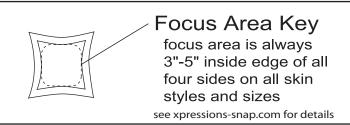
Skin

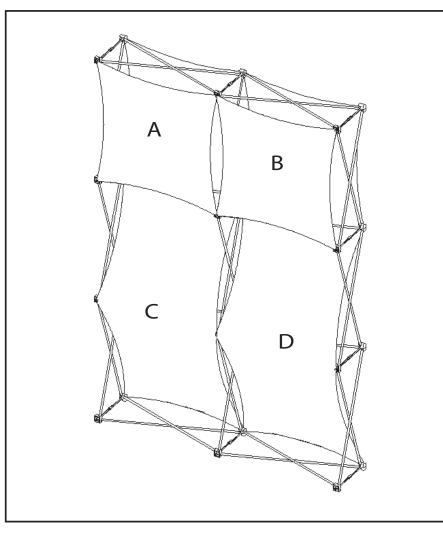
- h

Skin

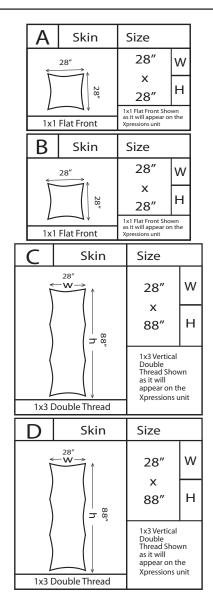
- h

It is recommended that all text and borders be 2" from the finish size




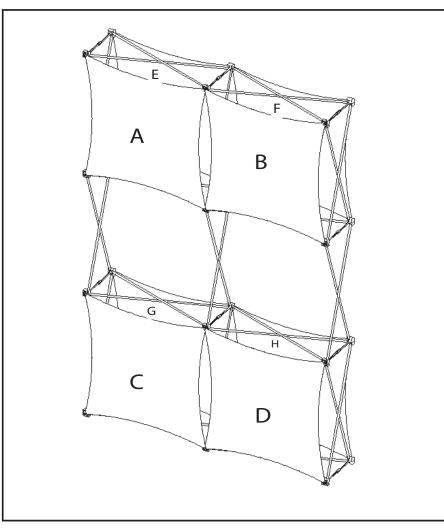


XSnap 2x3 E

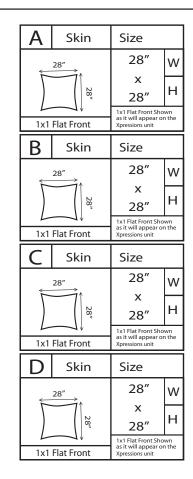


It is recommended that all text and borders be 2" from the finish size





XSnap 2x3 F

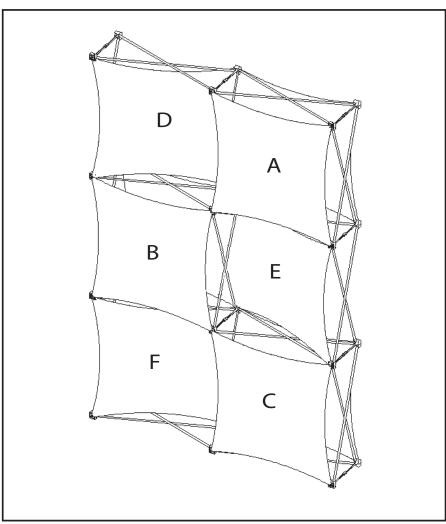


Ε	Skin	Size		F	Skin	Size		G	Skin	Size		Η	Skin	Size	
U L	28″		w	11	28″	28″	W	U U	28″	28″	w	1	28″	28″	W
	28"	x 28″	н		28"	x 28″	н		28"	x 28″	н		28"	x 28″	н
1x1	— ↓ Flat Back	1x1 Flat Back Shown as it will appear on Xpressions unit		1x1		1x1 Flat Back Sho as it will appear o Xpressions unit		1x1	→↓ Flat Back	1x1 Flat Back Sho as it will appear o Xpressions unit		1x1 I	→↓ Flat Back	1x1 Flat Back Sho as it will appear o Xpressions unit	

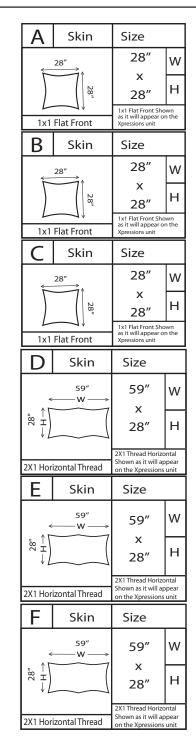
It is recommended that all text and borders be 2" from the finish size

Focus Area Key focus area is always 3"-5" inside edge of all four sides on all skin styles and sizes see xpressions-snap.com for details

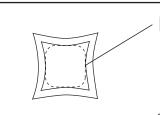
©2004/Patent Pending



XSnap 2x3 G

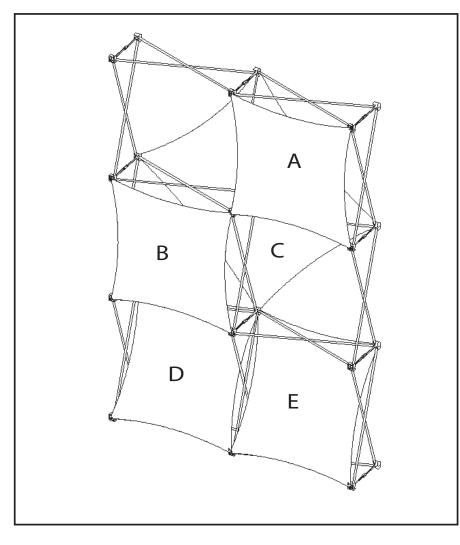


It is recommended that all text and borders be 2" from the finish size

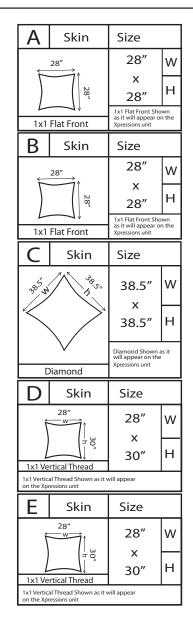


Focus Area Key focus area is always 3"-5" inside edge of all four sides on all skin styles and sizes see xpressions-snap.com for details

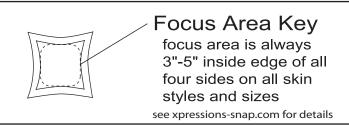
©2004/Patent Pending

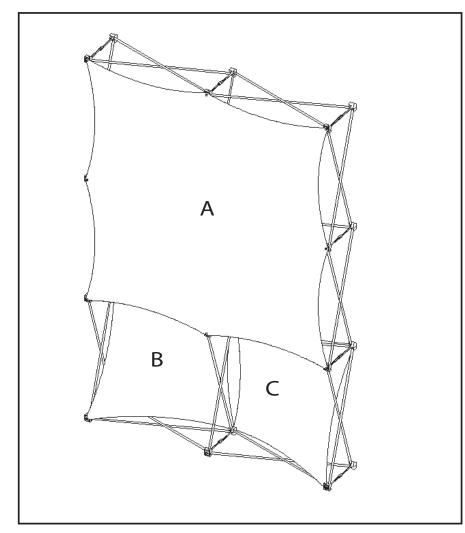


XSnap 2x3 H

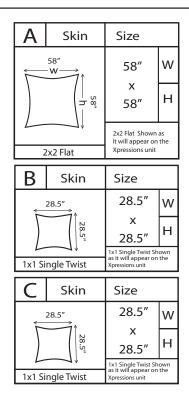


It is recommended that all text and borders be 2" from the finish size

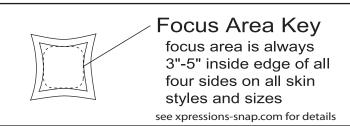


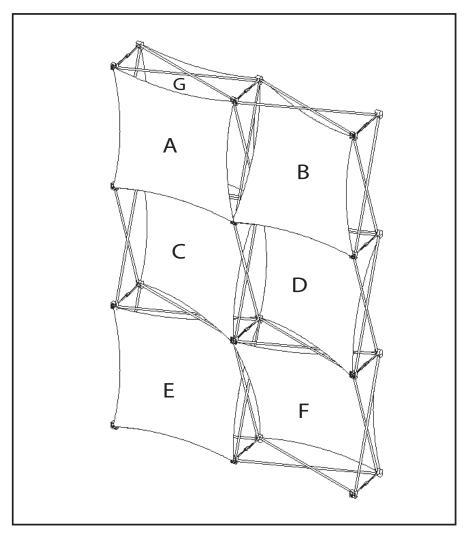


XSnap 2x3 I



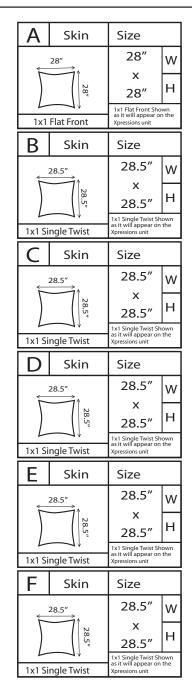
It is recommended that all text and borders be 2" from the finish size



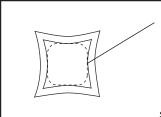


G	Skin	Size					
_ ←	28″	28″	w				
	28"	x 28″	н				
1x1	↓ Flat Back	1x1 Flat Back Shown as it will appear on the Xpressions unit					

XSnap 2x3 J



It is recommended that all text and borders be 2" from the finish size



Focus Area Key focus area is always 3"-5" inside edge of all four sides on all skin styles and sizes see xpressions-snap.com for details

©2004/Patent Pending